

CR700

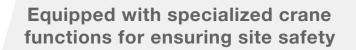
AC Drives for Crane Applications



Best value for cranes

Our number one priority is to always keep the customer's perspective in mind. We offer the highest market benchmark in quality and product reliability.

We can now deliver ideal solutions for various tasks related to the operation of cranes, including brake sequences that have evolved from the technologies we have developed to date.



Shorter cycle times achieved with priority given to safe operation

Efficiency of design and adjustment enhanced



New generation crane drives

The new CR700 crane drive was developed based on over 30 years of crane industry experience to further optimize crane applications with a focus on flexible, easy and sustainable operation.



- Anti-sway function
- Synchronized position control
- Tandem control
- Load balance without encoder
- Rope length monitor
- Brake command monitor
- Light load function
- Overload detection
- Lifetime monitor
- Rollback prevention
- Brake sequence
- Travel limit
- Crawl speed



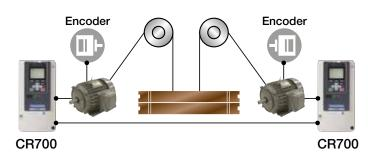
Hoist

The CR700 balances the hoist application in perfection. Made possible by innovative design advantages the CR700 crane drive helps you to lower initial investment for factory construction, supports you by increasing your productivity, lowers the efforts for daily maintenance and helps to reduce energy consumption.

Synchronous position control and tandem application

The outstanding master-follower position control of the CR700 is the key function for applications where multiple motors are not mechanically connected together but still require synchronous and precise position control. The speed and position control functions constantly monitor and compare the target and actual value of the motor shaft position and ensure extremely precise tandem operation.

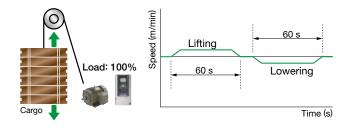
- Master-follower position control
- Super precise tandem applications
- Speed controlled positioning
- No external controller needed, all control features built-in
- Automatic operation stop in case of position deviation



Light load function

The light load function optimizes cycle times of the crane by adjusting the hoist speed according to the weight of the load. When a light load is detected, it automatically switches the operation speed to maximum. This minimizes hoist operating time and increases productivity.

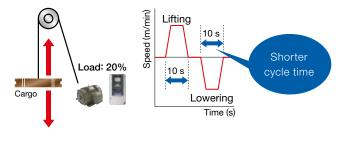
Heavy Loads



Detects load

- Automatically adjusts operation speed
- Shorter cycle time
- Increases hoist efficiency

Light Loads



Brake command monitor

The programmable counter monitors the number of run commands and brake release commands and outputs an alarm once the number reaches the operation value. This supports the maintenance team to schedule preventive maintenance of the mechanical brake.

- Preventive maintenance
- Reduce brake wear
- · Increase brake safety and reliability

Rope length monitor

In applications with long hoisting distance, the rope length detection function supports the crane operator to work more safely by sharing the information about actual load position.

- Prevents operation range mismatch
- Monitors hook and load position
- Improves hoist safety
- Travel limit monitor

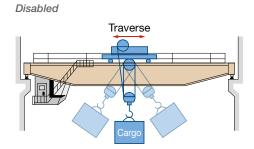
Long and cross travel

Long and cross travel systems require one of the most advanced crane controls. They can be realized by one motor per drive setup, but may also be realized by multiple motors on each side, that have to be driven synchronously.

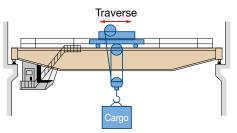
Anti-sway function

The anti-sway function improves the efficiency and safety in long and cross travel applications. Minimizing horizontal load sway allows for faster and easier positioning of the load. This intelligent function supports the crane operator and reduces maintenance costs by reducing wear.

- Reduces accidents and damage caused by load sway
- Works without external anti-sway sensors
- No motor encoder necessary
- Improves crane productivity and efficiency
- Applicable for long and cross travel



Enabled



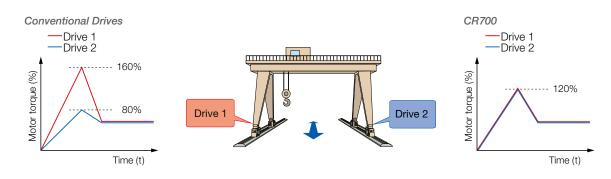




Load balance without encoder

The CR700 is optimized to combine the required power gained from all travel drives to overcome friction forces during travel in Open Loop Vector Control. This feature solves the problem of overloading one motor due to an unbalanced load and minimizes the risk of mechanical wear by distributing the load impact across multiple drives.

- Reduces costs and the risk of encoder failure
- Prevents unbalanced load and motor overload
- Reduces mechanical friction and crane wear
- Smooth and precise travel acceleration



Maintenance monitor

Preventive maintenance monitors increase crane safety and product availability. All drive lifetime monitors can be easily accessed via keypad operator or network communication options. These comprehensive service functions support you to schedule preventive maintenance before fault happens.

- Number of run commands
- Drive and cooling fan operation time
- Capacitor, IGBT and SoftCharge relay lifetime
- Drive temperature
- Actual operation peak load

Travel limit

The travel limit sensor connected to the drive prevents overrun and overwinding outside the defined working area.

- Defined working area limits
- Anti-collision measures supported

Reliability and safety at it's core



At home in harsh environments

Designed for 10 years of maintenance-free operation, the CR700 is built tough to withstand even harsh and demanding conditions.

Coated board protection

Coated PCBs as standard protect the electronics from dust or humidity while ensuring reliable operation even in harsh environments (IEC 60723-3-3, 3C2, 3S2).

Wide ambient temperature range

CR700 drives can be safely operated in ambient temperatures ranging from -10 up to 60°C. In environments with conditions up to 50°C no derating is necessary.



Usability first

Copy function

Multiple sets of parameters can be stored and easily transferred (copied) to additional drives

O.....

Hi-resolution display

Contrast control offers clear and readable full-text descriptions

Automatic backup function

Saves the current parameter settings after a period of user inactivity. After an incident, settings can be retrieved from the keypad in a couple of seconds.

Advanced keypad navigation

•••••

Faster scrolling and function keys provide more responsive navigation and shortcuts that reduce programming time.



Keypad benefits and features:

Reduce set-up time

- Start-up wizard
- Favorite parameter/monitor function
- Copy function integrated into the keypad
- Parameter set is backward compatible with previous generation drive products
- Fast navigation
- Parameter description

Drive parameter management

- Storage of up to 4 drive parameter sets
- Data logging with real time stamp e.g. for fault analysis, load profile analysis etc. (up to 32 GB on a Micro SD card)
- Fault logging with real time stamp for better analysis
- Multiple parameter storage
- Automatic parameter back-up

Easy to use

- LCD keypad with Bluetooth[®] option
- Display contrast control
- Real-time clock with time stamp
- Tactile feel buttons
- Remote mounting of keypad using standard RJ45 extension cable

Start-up wizard

Reduce basic set-up time to minutes using the start-up wizard without any drive parameter knowledge



Quick & easy set-up

The CR700 provides a user programming experience with an intuitivelydesigned keypad and tactile user interface. Self-guiding navigation menus and start-up wizards make the programming and set-up faster and easier than ever. With DriveWizard Mobile the CR700 can easily be managed and controlled from your smartphone or tablet.

Mobile device connectivity

Mobile device connectivity is achieved through using the built-in USB port or wireless communication with the Bluetooth $^{\otimes}$ LCD keypad option.





Always handy

Everything needed to operate a CR700 fits right in your pocket. The apps DriveWizard[®] mobile and Yaskawa Manuals turn your smart-phone or tablet into a versatile and indispensable toolbox for CR700 drives.

DriveWizard Mobile

DriveWizard mobile is the ultimate setup tool for CR700 drives. From simple parameter editing to the Setup Wizard with an 8 channel fully featured oscilloscope, it provides all the tools needed for setup, monitoring, and process optimization.

- Intuitive parameter editing with help and search functions
- Create favorite parameter lists
- 8-channel oscilloscope with comprehensive trigger functions and data analysis
- Parameter backup/verify
- Setup Wizard for quick setup without knowledge of menus and parameters
- Troubleshooting support with fault analysis and countermeasures
- Export to DriveWizard PC tool
- Worry-free data recovery: Parameter back-up/retrieval anytime via Yaskawa cloud service for registered drives
- Usable offline in areas without mobile reception

Yaskawa Manuals App

Never carry heavy paper manuals again. With the Yaskawa Manuals App latest manuals for CR700 drives are always close at hand on your phone.

- Responsive layout line breaks automatically adjust to zoom level for optimal readability without panning left/ right
- Quickly find the information you really need using the search function
- Set your own bookmarks for frequently used pages
- All books can be downloaded for offline
 use
- Documents are always up-to-date



Mobile device connectivity is enabled using the built-in USB port (USB on-thego) or via wireless communication with the Bluetooth[®] LCD keypad option.



Bluetooth® and the Bluetooth logo are registered trademarks of Bluetooth SIG, Inc. USA. Android[™] is a trademark of Google Inc. iOS[®] is a registered trademark of Cisco and is used under license by Apple, Inc.

Convenient set-up and monitoring

Using DriveWizard Mobile the CR700 can be set up, controlled and monitored from your smartphone or tablet easily and intuitively. Connected with the YASKAWA Drive Cloud, DriveWizard Mobile provides quick access to latest product manuals and your drive data, anywhere and anytime.

DriveWizard® Mobile App

DriveWizard[®] Mobile turns your smartphone or tablet into a control center for your CR700 drives. It allows parameter setup and drive control but also back up your drive data locally on your smart device or in the YASKAWA Drive Cloud. With DriveWizard[®] Mobile all your information for parameter setup and troubleshooting of your CR700 drives are in your pocket when you need them.

Scanning the drive QR code can provide easy access to drive information and status with the DriveWizard Mobile application software.



YASKAWA Drive Cloud service

With the YASKAWA Drive Cloud, we provide free drive registration access to latest product information and online storage for parameter and application backup data. YASKAWA Drive Cloud is the easy and safe way to keep a record of your drive data and to have them available whenever you need them.



Convenient set-up and monitoring:

DriveWizard® Mobile App

- Quick and easy drive management apps for smart devices
- Easy USB OTG cable or Bluetooth[®] connection
- Drive registration via cloud by scanning QR code
- Paperless and easy access to latest online manual and troubleshooting
- Archive and retrieve parameter settings with comments on your smart device
- Carefree data recovery: Parameter back-up/retrieval anytime via cloud service for registered drives

YASKAWA Drive Cloud service

- Online manual
- Complimentary storage for parameter backup and application records
- Convenient drive data storage accessible anywhere
- Direct access to your personal CR700 data package





Energy-saving solutions

We offer customer-friendly solutions with the D1000 regenerative converter unit and the R1000 regenerative unit, which can make a significant contribution to reducing power consumption by feeding braking energy back into the power grid. This reduces costs and ensures efficient operation.



Merit	Braking resistor	D1000	R1000
Use for regenerative applications	0	•	•
Energy saving by power regeneration	-	•	•
Improve power factor	-	•	-
Suppress input current harmonics	-	•	-
DC voltage boost	-	•	-
Multiple drives	-	•	-

Best performance

Minimum operation cost

Small carbon footprint

Model

R1000 regenerative unit

The R1000 regenerative unit with block circuit is an environmentally friendly, sustainable alternative for braking resistors.

Compared to conventional solutions, the R1000 regenerative unit saves space and reduces maintenance work. The energy fed back into the grid also contributes to cost savings and at the same time protects the environment!

- Suitable for 4-quadrant operation without braking resistors
- Eliminating braking resistors saves space and simplifies installation
- Less cooling required for the control cabinet because no heat is generated by resistors
- Recovered energy can be made available to other consumers in the plant, thus reducing the total energy consumption of buildings or factories
- Quick amortization of initial costs
- Proven Yaskawa quality



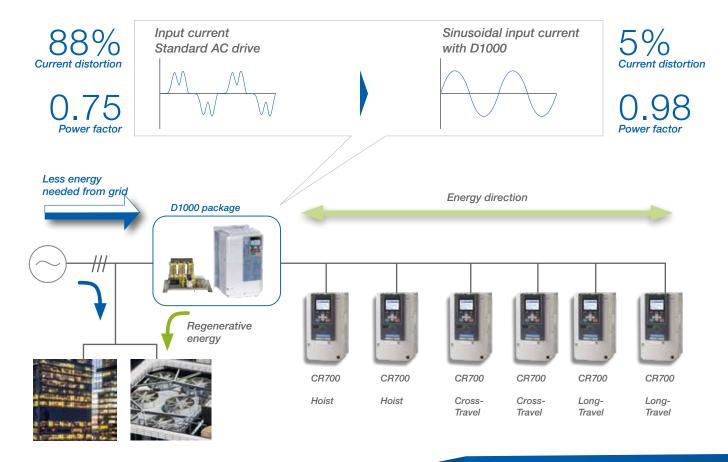
D1000 regenerative converter unit

The D1000 regenerative unit saves both power and space. It is suitable for individual regenerative AC drives as well as for systems of AC drives, servo axes or robots.

It feeds excess braking energy back into the power grid instead of converting it to heat. The DC voltage amplification function increases the reliability of the system even when variable or fluctuating input voltages are present.

- Constant sinusoidal input and feedback
- No distortion of the input voltage
- Stable intermediate circuit voltage
- DC gain
- Very low harmonics
- Common DC bus for several AC drives

Clean grid with D1000



Specification overview

V//f Control Closed Leon V//f Control

Control characteristics

Control methods	V/f Control, Closed Loop V/f Control, Open Loop Vector Control, Closed Loop Vector Control, Advanced Open Loop Vector Control
Frequency control range	Advanced Open Loop Vector Control: 0.01 Hz - 120 Hz Closed Loop V/f Control, Closed Loop Vector Control: 0.01 Hz - 400 Hz V/f Control, Open Loop Vector Control: 0.01 Hz - 590 Hz
Zero speed	Possible in Closed Loop Vector Control
Frequency accuracy (Temperature fluctuation)	Digital inputs: Within ±0.01 % of the maximum out- put frequency (-10 °C to +40 °C) Analog inputs: Within ±0.1 % of the maximum out- put frequency (25 °C ±10 °C)
Frequency setting resolution	Digital inputs: 0.01 Hz Analog inputs: 1/2048 of the maximum output frequency (11-bit signed)
Output frequency resolution	0.001 Hz
Frequency setting signal	Main speed frequency reference: -10 Vdc to +10 Vdc ($20 k\Omega$), 0 Vdc to 10 Vdc ($20 k\Omega$), 4 mA to 20 mA (250Ω), 0 mA to 20 mA (250Ω)
Starting torque	V/f Control: 150%/3Hz, Closed Loop V/f Control: 150%/3Hz, Open Loop Vector Control: 200%/0.3Hz, Closed Loop Vector Control: 200%/0min ⁻¹ , Advanced Open Loop Vector: 200%/0.3Hz
Speed control range	V/f Control: 1:40 Closed V/f Control: 1:40 Open Loop Vector Control: 1:200 Closed Loop Vector Control: 1:1500 Advanced Open Loop Vector Control: 1:200
Accel & decel time	0.0 s to 6000.0 s
Braking torque	Approx. 20% Approx. 125% with a dynamic braking option
V/f characteristics	Select from 15 predefined V/f patterns, or a user-set V/f pattern

Drive features

Anti-sway function, Synchronized position control, Load balance function without encoder, High-speed operation at light loads, Rope length detection, 3 different motor operation, Brake commands counter, Gateway function, Travel limit function, Overtorque detection function, External heatsink mounting, Bluetooth option, Varnish coated printed circuit board (chemical gas: 3C3, solid particle: 3S2), etc.

Main control functions

Droop Control, Feed Forward Control, Zero Servo Control, torque limit, 9 Step Speed (max.), accel/decel switch, S-curve accel/decel, Auto-Tuning (rotational, stationary), cooling fan on/off switch, slip compensation, torque compensation, Frequency Jump, Upper/lower limits for frequency reference, Injection Braking at start and stop, Overexcitation Deceleration, MEMOBUS/Modbus (RTU mode) Communications (RS-485, max. 115.2 kbit/s), Parameter Backup Function, Online Tuning, Overexcitation Deceleration, Inertia Tuning and ASR Tuning, Crane Sequence, etc.

Protective functions

Stall prevention, overload protection, overheat prevention and further protective functions for the motor, the application and the AC drive

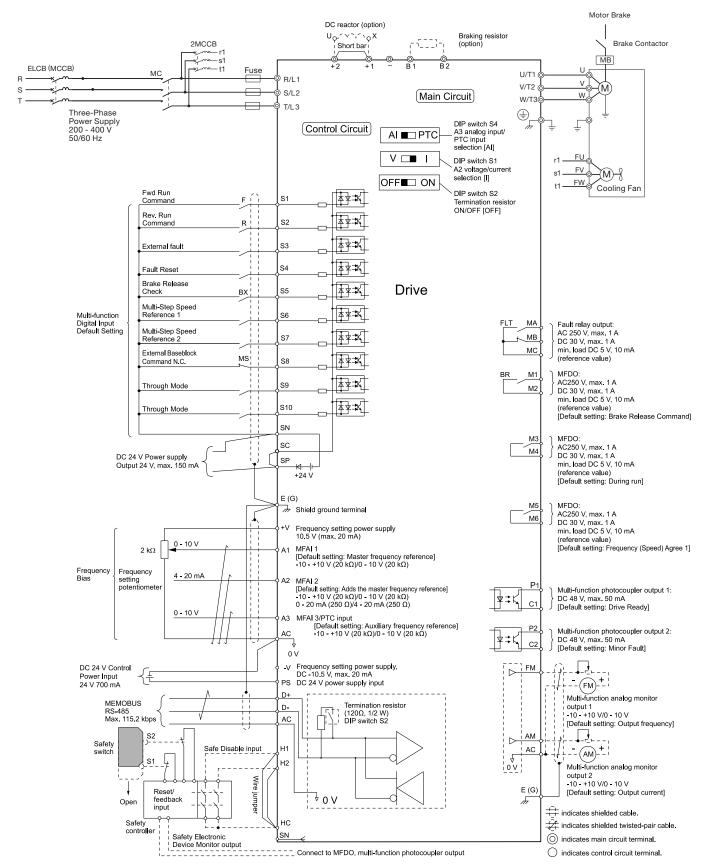
Other options

Bluetooth[®] keypad, attachment for external heatsink, external EMC filter, shield clamp kit, AC reactors, DC reactors, braking resistors, braking modules

Operating environment

Ambient temperature	-10 to +50 °C (IP20), -10 to +40 °C (UL Type 1), up to +60 °C with derating
Storage temperature	-20 to +70 °C
Humidity	95 % RH or less (non-condensing)
Altitude	Up to 1000 m without derating, up to 4000 m with derating
Vibration/Shock	10 to 20 Hz: 1G (9.8 m/s ²) 20 to 55 Hz: CR70C4002 - 4150: 0.6G (5.9 m/s ²); CR70C4180 - 4605: 0.2G (2 m/s ²)
Protection design	IP20 standard, UL Type 1-Kit (optional)
Environmental conditions	IEC 60721-3-3, Class 3C2 (chemical gases), Class 3S2 (solid particles)
Conformity / Standards	
Standards	UL61800-5-1, EN61800-3, IEC/EN61800-5-1
Functional safety	ISO/EN13849-1 Cat.3 PLe, IEC/EN61508 SIL3

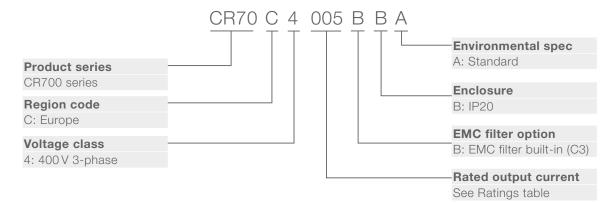
Connection diagram



For more information please refer to the CR700 Technical Manual or contact your Yaskawa representative.

Technical data

Catalog code



Ratings

380 - 480 VAC, 3-phase

Catalog code	Max. applicable	ower current	Dimensions [mm]			Weight
	motor power [kW]		н	нw	D	[kg]
4002	0.55	1.8			176	3.5
4003	1.1	3.4				
4005	1.5	4.8				
4006	2.2	5.5	260	140	211	
4007	3.0	7.2	200			3.9
4009	4.0	9.2				
4015	5.5	14.8				4.2
4018	7.5	18				
4024	11	24	300	180	202	6.0
4031	15	31	300	100		
4039	18.5	39	350	220	227	7.5
4045	22	45	330	220	246	13
4060	30	60	400	240		16
4075	37	75	450	255	280	35
4091	45	91	400			
4112	55	112	543	264	335	40
4150	75	150	545			
4180	90	180	700	312	420	80
4216	110	216				
4260	132	260				
4304	160	304	800	440	472	120
4371	200	371				
4414	220	414	1140			175
4453	250	453		1140 510	480	
4605	315	605				

Global company – European player





 Top 100 Global Innovator 2016, 2017, 2018, 2019, 2020 and 2021*

* Derwent Top 100 Global Innovators

Engineering capacity in Europe

Application Engineering

- Machine solutions
- Application adaption
- Training & support



Product Development

- Firmware, Communication
- Hardware, Mechanics
- Safety solutions
- Software tools
 Chip dovelopment
- Chip development



Network
 of System
 Integrators

European production sites

Glasgow, Scotland Production of drives and servo products



Ribnica, Slovenia Plant construction and robot systems



Torsås, Sweden Assembly of controllers, positioners and portals



Allershausen, Germany Plant construction and robot systems



Kočevje, Slovenia Robot manufacturing and R&D center



180 Application Engineering





1/0 Engineering/ Development



Philipp-Reis-Str. 6 65795 Hattersheim am Main Germany +49 6196 569-500 support@yaskawa.eu www.yaskawa.eu.com

Specifications are subject to change without notice for ongoing product modifications and improvements. $\ensuremath{\mathbb{C}}$ YASKAWA Europe GmbH. All rights reserved.

11/2021 YEU_INV_CR700_EN_ v1

